Valco

PRODUCT REFERENCE GUIDE

IRIS Glider





Thank you for purchasing this quality Valcobaby product.

It is extremely important that you understand all the warnings and safety guidelines before use; Follow the instructions carefully before assembling this product.

Familiarise yourself with the construction and safety features; be sure that you understand all the warnings and guidelines before use.



Iris Glider

DISCLAIMER

Due to our policy of continuous product development, this product is constantly evolving. It is possible that some features or procedures outlined here have changed since this document was written. If you are unsure of any procedure shown here, please contact us via the web at info@valiantbrands.com.au to obtain the most up to date information before use. Include the batch number and model number, which can be found on a sticker on the frame.

All pictures and diagrams herein are provided for illustration purposes only. Actual product, colour or fabric may vary. Valcobaby reserves the right to modify or alter any specification or colour without notice or obligation to modify any product previously purchased.

ICONS



IMPORTANT WARNING: ALWAYS REFER TO THE WARNINGS PAGE WHEN YOU SEE THIS SYMBOL



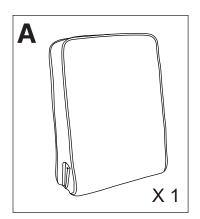


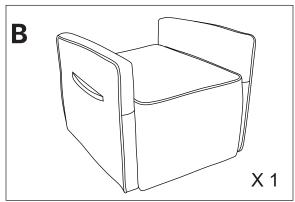
NEVER LEAVE YOUR CHILD UNATTENDED

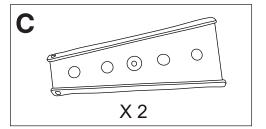


ENSURE THAT ALL LOCKING MECHANISMS ARE ENGAGED BEFORE USE

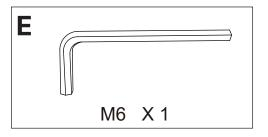
1>PARTS LIST



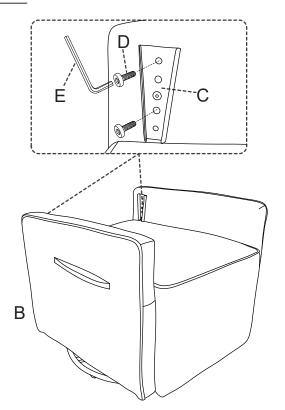




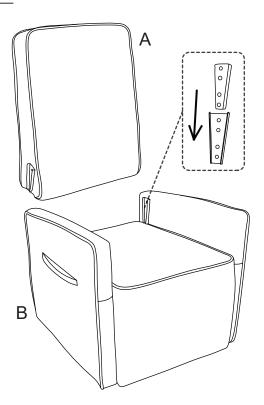




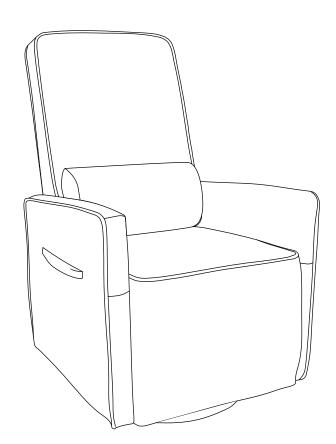
STEP 1



STEP 2



STEP 3







WARNING: TO AVOID INJURY OR DEATH



- NEVER LEAVE CHILDREN UNATTENDED.
- THIS GLIDER IS NOT A TOY. DO NOT ROCK VIOLENTLY OR SPIN CHAIR QUICKLY. DO NOT ALLOW CHILDREN TO PLAY ON THE CHAIR.
- MAKE SURE CHILDREN ARE CLEAR OF ANY MOVING PARTS DURING ASSEMBLY. OTHERWISE THEY MAY BE INJURED.
- GLIDER WEIGHT LIMIT: 120KG
- FOLLOW THE MANUFACTURER'S INSTRUCTIONS.

CARE INSTRUCTIONS

To clean fabric:

- Always attend to stains and spills as quickly as possible after the incident.
- Mop up any spilled liquid and gently wipe away any dirt, then wipe surface clean with warm water and mild detergent.
- Do not scrub at fabric.
- Allow to dry completely before use.
- Gently wipe off dust on the base as required with a soft cloth.
- Moving parts are best lubricated with a silicone based product.
- Do not use oil based products.

www.valcobaby.com.au